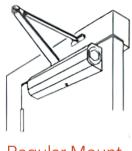


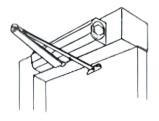
WWW.FLEXHARDWARE.CA

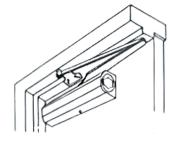


### **Door Control** General Information

### Door Closer Guide





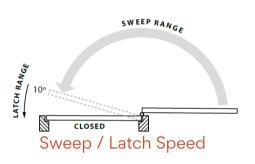


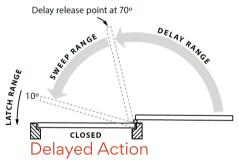
Regular Mount

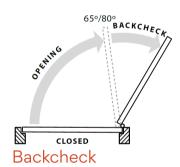
Top Jamb Mount

Parallel Mount

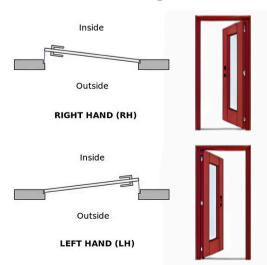
### **Door Closer Feature**

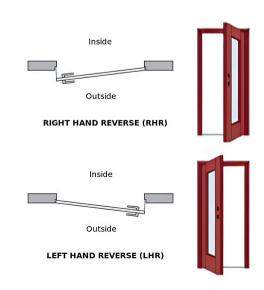






### Door Handing Guide





### 4000 Series Door Closer



### Product Info

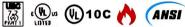
**Product Code:** FC4000-XXX

Finishes:

AL- Aluminum 689 DKBRZ - Dark Bronze 695







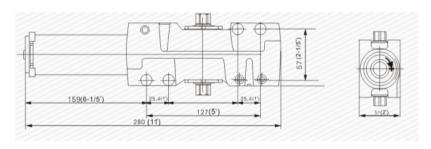




#### A Closer Look

- Universal Application, Non-Hande for Standard, Top Jamb or Parallel Arm Installation
- Non-Sized, 1 thru 6 Factory Preset to
- Precision Cast Iron Body & Forged Steel Arm, Hold, Open Arm Optional
- Adjustable Back-Check, Closing & Latching Speed & Delay Action
- · Barrier Free, Lower opening resistance for the handicapped
- Standard Full Plastic cover
- Self-Tapping Screws and Closer Gauge For Easy Adjustment is Standard Feature





Туре	Dimension					
	А	В	С	D	Е	
FCL4000	280	127	57	70	51	

#### Cross References

Norton	Dorma	LCN	Dorex	Halsco	Taymor
9500	8900	4041	441	NK4041	4000

The data reflects our assessment of the most comparable products. However, as no two products are identical, we do not guarantee or represent that any specific product is an exact equivalent to another.

## Door Closer Accessories **Drop Plates**



### Product Info

Product Code: FDP4000-18XX-689

Finishes:

AL- Aluminum 689 DLBRZ - Dark Bronze 695















Also Available in 695

### A Closer Look

Description					
FDP4000-18TJ-689	FDP4000-18G-689	FDP4000-18PA-689			
For Top Jamb installations where the door frame header height is insufficient for direct mounting	For Top Jamb installations where low ceiling clearance prevents direct mounting	For Parallel arm installation where the door top rail height is insufficient for direct mounting			

The data reflects our assessment of the most comparable products. However, as no two products are identical, we do not guarantee or represent that any specific product is an exact equivalent to another.

### Door Closer Accessories Arms



### Product Info

Product Code: FCLX4000-XXX-689

Finishes: AL- Aluminum

689



















### A Closer Look

		Description		
FCLA4000 - HD	FCLA4000-HO	FCLA4000-79LR	FCLA4000-CNS	FCLA4000HCNS
<ul> <li>Hold-open arm with parallel bracket</li> <li>Forged Steel Constructions</li> <li>Non-handed with stop in soffit shoe</li> </ul>	<ul> <li>Hold-open arm with parallel bracket</li> <li>Forged Steel Constructions</li> <li>Non-handed with stop in soffit shoe</li> </ul>	<ul> <li>Extended long arm (3" extension)</li> <li>Non-handed</li> <li>For top jamb with deep reveals</li> </ul>	<ul> <li>Super rigid parallel arm stopper</li> <li>Forged Steel Constructions</li> <li>Non-handed with stop in soffit shoe</li> </ul>	<ul> <li>Super rigid parallel arm stopper with hold-open</li> <li>Forged Steel Constructions</li> <li>Non-handed with stop in soffit shoe</li> <li>Handle controls hold- open function</li> </ul>

The data reflects our assessment of the most comparable products. However, as no two products are identical, we do not guarantee or represent that any specific product is an exact equivalent to another.



# STRENGTH YOU CAN COUNT ON

### **FLEXIBILITY YOU NEED**

Phone: (647) 249-6734 Ext. 1

E-mail: hello@flexhardware.ca

Address: 80 Hale Road Unit 9-10

Brampton, Ontario

L6W 3N9